

Food and Agriculture Organization of the United Nations

# EUROPEAN PRICE REPORT

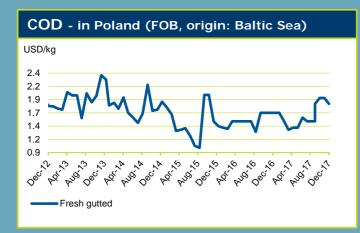
#### Issue 12/2017 December 2017

#### LATEST TRENDS

Demand is strong during this Christmas period, typically a time of high seafood consumption. Two categories of product are proving most popular, one being traditional products such as carp and cured cod and the other being luxury products such as lobster, oyster and crab. Prices for some species are severely elevated but this will change in most cases after Christmas and the year-end rush. However, for certain seafood items such as cephalopods, extremely tight supply means there is no end in sight for the upward trend.

#### GROUNDFISH

Christmas, in addition to the Lenten period, is one of the main consumption periods for cured cod, which includes both wetsalted cod and stockfish, particularly in the Southern part of the continent.



#### **Index for prices**

Groundfish	8
Flatfish	9
Tuna	10
Small Pelagics	11
Cephalopods	12
Crustaceans	15
Bivalves	18
Salmon	19
Trout	20
Freshwater fish	20
Non Traditional	
Species	21
Seabass-Seabream-	
Meagre	22

The **European Fish Price Report**, based on information supplied by industry correspondents, aims to provide guidance on broad price trends. Price information is indicative and should be used only for forecasting medium- and long-term trends. FAO is not responsible for any errors or omissions.



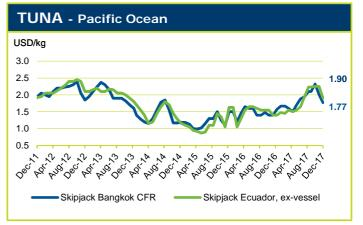
Prices for wet-salted Pacific cod (*Gadus macrocephalus*) fillets from frozen raw material are reported to be at historically high levels with little inventory available on the market, traders expecting TAC reductions, and strong demand for raw material from the USA and China. Expectations for January and February are for further increases in Pacific cod prices.

For wet-salted Atlantic cod fillets (*Gadus morhua*) from fresh raw material of Faroese and Icelandic origin, very little stock is available at present and the fisheries are coming to a close due to increasingly wintery conditions. In the Faroe Islands, in particular, available supply is almost zero. Combined with strong demand in Spain, this situation has resulted in sky high prices for cured Atlantic cod.

Increasing prices for Alaska pollock are reported in Vladivostok. In Moscow, demand is good, and although prices are reported to be stable for the time being, they are likely to rise soon. In Poland, cod landings were good during November and early December, leading to a decline from the high price levels reached earlier this year.

#### **TUNA - BILLFISHES**

Tuna prices have started to fall sharply, particularly skipjack Bangkok on the market, which is the trend setter for the whole canning sector. Fishing in the Western and Central Pacific is reported to be moderate-to-good in most areas with exception of the fishing grounds near Kiribati which are experiencing bad weather. Raw material inventories at Thai canneries remain at a healthy level as the skipjack price continues to decrease sharply.



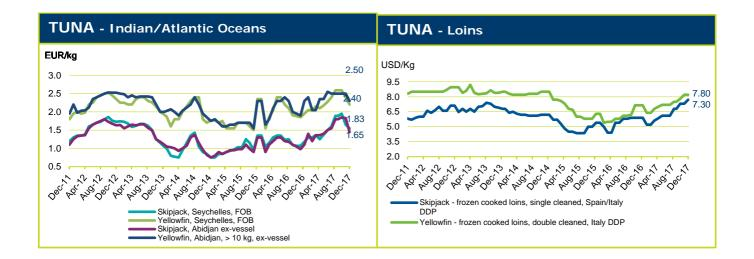
On 9 November 2017, the 2nd period of the tuna fishing ban began in the Central Eastern Pacific. This ban will last 72 days, ending on 19 January 2018, until which time 65 percent of the Ecuadorian tuna fleet will remain in port. Despite this halt in fishing activity, prices of raw skipjack have declined by 17 percent from the beginning of November, to around USD 2 100 per tonne. This unexpected decline was caused by the relatively low skipjack price in Bangkok, itself the result of weak demand for canned tuna in Europe and America. Importers in these areas are adopting a wait and see strategy, in anticipation of prices of finished material dropping even further.

Fishing effort has decreased in the Indian Ocean due to the closure of the yellowfin fishery to the Spanish fleet. Raw material inventories at local canneries remain healthy but transhipment activities have reduced. Skipjack and yellowfin prices have fallen in line with the broader market situation.



Catch rates in the Atlantic Ocean are reported to have slowed down while raw material inventories at local canneries remain at a moderate level. Following the global trend, both skipjack and yellowfin prices have decreased. The annual 2-month FAD closure for the Atlantic will come into effect from 1 January 2018.

European prices for both skipjack and yellowfin have fallen while market prices for cooked, double cleaned yellowfin loins remain stable. However, market activity is slow due to the upcoming year-end holidays and the impending arrival of duty-free quota loins.



## **SMALL PELAGICS**

Herring catches in the Baltic are still good, but will come to a halt once the water begins to ice. In Poland, herring prices fell while sprat prices rose due to low supply. However, the latter product is still one of the fish species with the lowest price points, selling at USD 0.18 per kg.

Pacific herring is in ample supply and is selling at record low price levels in Vladivostok. On the Moscow market, however, the fish is marketed at the same price as one month ago.



## **CEPHALOPODS**

After the seasonal catch ban, squid catches in South Africa were reported to be good, with mostly large sizes being landed. Offer prices on the European market have come down somewhat from the record level reached in November, due to good supply from South Africa.

Cuttlefish, meanwhile, is reported to be in low demand which is leading to declining prices.

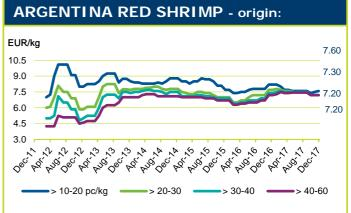
Octopus prices remain very high, with small octopuses selling at a level exceeding EUR 10.00 per kg and large octopuses easily reaching EUR 11.00. Most of the octopus supply is coming from Morocco and Mauritania, supplemented by some limited arrivals from Indonesia. During December, however, landings in Indonesia declined, and prices of octopus are now rising daily.



## CRUSTACEANS

Surprisingly, demand for shrimp, generally an important component of Christmas dishes, is reported to be relatively weak on the European market. As a result, prices are stable or even declining, especially for the smaller sizes.

In Argentina there are no stocks of frozen on board shrimp available, and the demand for the on land production is beginning to push prices upward. In Europe, the Christmas campaign is at its height with good sales, stable prices and supply problems as yet undetected. The only exceptions are the large shrimp, such as 10/20, for which an upward trend is reported. Earlier 2017, the in price differential between large and small shrimp

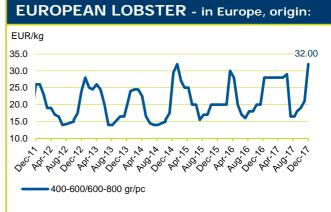


had been decreasing but this trend has now reversed.

Norway lobster is in good demand leading up to the Christmas festivities, with prices for large specimens increasing on the Spanish and Italian market.



European lobster is in very strong demand and, with little local fishing activity at present, prices have soared and are now exceeding EUR 32.00 per kg. Similarly, crab prices are also increasing by the hour, approaching EUR 3 per kg.

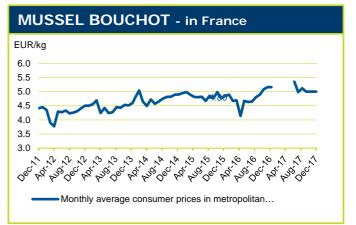


#### **BIVALVES**

Mussel sales in France are stable, as the winter months are not a typical consumption period.

All products forms are well represented, with Spanish mussels selling in the lower price bracket and the French bouchot mussel positioned in the upper price category, selling at around EUR 5.00 per kg.

The oyster season is expected to pick up again as we enter the festive period. According to the mortality monitoring bulletin from the French scientific institution IFREMER, dated 09/11/2017, the average cumulative mortality rate is 65.4 percent at



the national level for seed oysters with high regional variation. Juvenile and adult oysters are reported as having much lower mortality rates (7 percent and 6.9 percent respectively). Overall, according to the IFREMER monitoring programme up to early-November, seed mortalities are similar to 2016 levels whereas juvenile and adult mortality rates are below last year's levels. Summer oyster growth is reported to have been disappointing and a shortage of large oysters is expected for the end of year season. Oysters in France typically sell at EUR 4.60 per kg (No 3 size), but are selling retail at EUR 17.60 for the dozen. Some special oysters during this period can sell at EUR 2.80 per piece.

## SALMON

As we approach the festive period, it is becomingly increasingly clear that the salmon farming sector will fall some way short of achieving the spectacular profits seen at the end of 2016 as salmon prices soared. Indeed, aggregate prices for farmed Atlantic salmon as reflected by the Fish Pool Index in week 49 of 2017 were 36 percent below the same week in 2016 at NOK 50.95 per kg, and only slightly up from a few weeks ago when prices reached their lowest level in 2 years. The primary cause of the decline is the significantly higher harvest



volumes coming out of Norway in the latter half of the year, which has resulted in an excess supply of unsold fish, depressing prices for farmed Atlantics across the continent. This drop was widely expected by the industry, but the sustained effect was perhaps somewhat less

anticipated. Reports suggest that excellent biological performance at Norwegian farms, meaning good growth rates and reduced disease mortalities, has provided a further boost to supply volumes and resulted in 10 percent higher biomasses compared with the same period last year. The impact of the situation is clearly evident in Norway's salmon export figures for November in the most recent report of the Norwegian Council (NSC), with total exported value for the



month down 5 percent compared with November 2016, even as total volume increased 11 percent to 103 000 tonnes.

The divergence between the expected impact of the volume spike and the reality has been reflected in forward price trends for December 2017 and early 2018, which have been revised downward over the last few weeks to NOK 52.40 per kg for December and NOK 55 per kg for the first quarter of 2018. Although underlying demand growth is still strong, the lower price level will take time to pass onto consumers and the current supply surplus combined with the 5 – 7 percent increase in Norwegian production anticipated for next year will slow upward price movement for some time to come.

#### TROUT

The conditions that boosted biological performance of farmed salmon has had the same effect on farmed Norwegian trout, pushing biomasses above the equivalent period last year. In the case of trout, however, supply has steeply declined in the last 2 years and the current biomass level is still well below that observed in 2015. As a consequence, prices remain high despite the 36 percent increase in exported volume for November reported by the NSC. Belarus and



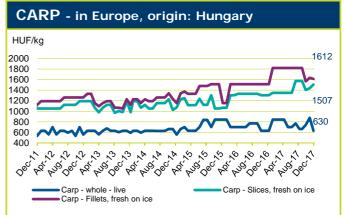
Japan remain the top destinations for exported Norwegian trout. Meanwhile, in Italy, trout prices are stable. Trout is generally not a very prominent product for Christmas sales.



## **FRESHWATER FISH**

This is the main sales period for carp in Hungary and in Germany. Demand is very strong, but prices are reported to be stable or even declining slightly.

Nile perch supplies seem to have recovered after very limited arrivals during the third quarter of the year. Sales prices at retail outlets have dropped to EUR 9.99 per kg, down from EUR 17.99 per kg in October.



## SEABASS - SEABREAM - MEAGRE

Turkey and Greece, the two largest suppliers to the European bass and bream market, both increased their harvest and export volumes substantially this year. This increase has been relatively more pronounced for bream, pushing prices down on the major Italian market to 4-year lows for the 300-450g size. Bass prices for the equivalent size are at comparable levels to the



last few years once seasonal trends are taken into account. However, reports from wholesale markets in Spain suggest that on that market there has been slight decline for farmed bass, again on a seasonally-adjusted basis. Christmas is typically the low point for bass and bream prices, which are more of a summer seafood item, but the usual uptrend in early 2018 will have to contend with further supply increases from Turkey, which stocked large quantities of juveniles last year. In Greece, meanwhile, the expected

consolidation of leading Greek aquaculture companies Selonda and Nireus, following the currently ongoing sales process, is anticipated to be a positive development for the industry as a whole, set to boost investment and innovation in marketing and production and provide renewed strategic direction for the Greek sector.

Food and Agricultu Organization of the United Nations		EUR PRIC	OPEAN CE REPOR	$\sim$	
Fish Species Trade Name	Product Form	Grading	Price per kg As stated EUR USD	Reference & Area	Origin
GROUNDFISH				D	ecember 201
Cod/Cabillaud, Morue/	Fresh gutted		1.54 <b>1.82</b> -	Poland FOB	Baltic Sea
Bacalao	IQF portion, single frozen	100-150 g/pc	<b>7.30</b> 8.60 =	Italy CIF	Iceland
Gadus morhua	Fresh - fillet	50-100 g/pc	<b>4.00</b> 4.71	CPT	Denmark
		100-200	<b>6.10</b> 7.19 -		
		200-400	<b>8.68</b> 10.23		
	Fresh - Whole	1-2 kg/pc	<b>5.75</b> 6.78 -		
		2-4	<b>6.07</b> 7.15 -		
	Fresh gutted	2-3 kg/pc	<b>6.27</b> 7.39		
	Fresh - fillet	100-200 g/pc	<b>5.08</b> 5.99 -		Poland
		200-400	<b>6.65</b> 7.84 -		
	Fillet- IQF	500-1000g/pc	<b>4.05</b> 4.77	FCA	Spain
	Fillet - wet salted - 1st quality	700-1000 g/pc	<b>4.30</b> 5.07 = <b>9.30</b> 10.96	CIF Italy DDP	Iceland
	produced from fresh raw material	700-1000 g/pc	9.30 10.96	Italy DDP	iceiand
	Portion single frozen, 10% glaze	100-150 g/pc	<b>7.30</b> 8.60	CIF	
	Stockfish	700 g/pc	<b>23.00</b> 27.11	DDP	Norway
		60-80 g/pc	<b>28.70</b> 33.82 =	FCA	ittoritudy
Gadus macrocephalus	Fillet - wet salted - 1st quality	400-700 g/pc	<b>8.70</b> 10.25 =		Denmark
,	produced from frozen raw material	31			
	Fillet- thawed		<b>12.20</b> 14.38 *		
	H&G	1-2 lb/pc	3.93 <b>4.63</b> +	Europe CIF	Alaska/USA
		2-3	4.08 <b>4.81</b> +		
		3-9	3.35 <b>3.95</b>		
	Whole, longline		3.87 <b>4.57</b> *		
			3.46 <b>4.08</b> *		
Hake/Merlu/Merluza	Minced block		<b>1.74</b> 2.05 +	Namibia FOB	Namibia
Merluccius capensis				for Spanish market	4
	IQF portion, trapeze	90-110 g/pc	<b>6.40</b> 7.54 +	Italy CIF	
Martuacius martuacius	IQF	100-200 g/pc	<b>6.20</b> 7.31	Europe DDP	South Africa
Merluccius merluccius	Fresh - whole	100-200 g/pc 200-300	<b>4.20</b> 4.95 - <b>5.08</b> 5.99 *	Italy CPT	Croatia
	Fresh - gutted	200-300 g/pc	<b>5.43</b> 6.40 +		
	riesh - galled	300-400	<b>6.51</b> 7.67 -		
Merluccius productus	Fillet, PBO	000 400	2.29 <b>2.70</b> =	Spain EXW	USA
	Minced block		1.48 <b>1.75</b> =		
Alaska pollack/Lieu	H&G			Russian Fed.	Russian Fed.
de l'Alaska/Colín		>25	<b>1.09</b> 1.28 +	wnoiesaie Vladivostok	
de Alaska		>30	<b>0.81</b> 0.95		
Theragra chalcogramma		>25	<b>1.27</b> 1.28 -	wholesale Moscow	
Surimi (Alaska pollack)	Stick - Paprika	250 g/pc	<b>2.51</b> 2.96	France CFR	Spain
Hoki	Suck - Paprika H&G	250 g/pc 100-300 g/pc	<b>1.63</b> 1.92	Spain FOB	Span
		•••			
Macruronus magellanicus		300-500	<b>1.63</b> 1.92		
		500-900	<b>1.63</b> 1.92		
Haddock/Eglefin/Eglofino	H&G	< 0.8 kg/pc	no quotation	Sweden FCA	Norway
Melanogrammus aeglefinus					
Ling/Lingue franche/	Fillet - wet salted	1-1.5 kg/pc	<b>5.90</b> 6.95	Italy DDP	Faeroe Islands
Maruca	Produced from fresh raw material	- ····································		· · · · · ·	
Molva molva	1st quality				
Monkfish/Baudroie/	Fresh - Tail	< 0.3 kg/pc	<b>10.46</b> 12.33 +	Italy CPT	UK
Rape		0.3-0.5	<b>11.11</b> 13.09 +		
Lophius spp.		0.5-1	<b>11.50</b> 13.55 +		
		1.0	44 79 42 92 1		1
		1-2	<b>11.73</b> 13.82 +		
	Fresh - whole	> 2	<b>11.73</b> 13.82 + <b>12.50</b> 14.73 + <b>5.84</b> 6.88 -		

Feed and Agricul Organization of t United Nations	ture he	EUR PRIO	OPEAN CE REP	I OR	~	~
Fish Species	Product Form	Grading	Price per k	g	Reference	Origin
Trade Name			As stated EUR	USD	& Area	
GROUNDFISH (co	nt.)				D	ecember 2017
John Dory/	Frozen skin-on	60-100 g/pc	7.97	9.40	Germany CFR	China
Saint Pierre Pez de San Pedro	PBO, chemical free, 100% net weight, IQF,Bulk, frozen weight	100-150 150-200	0.85 8.90	1.00 10.50		
Zeus faber	+count	200-300	9.33	11.00		
	Fresh - gutted	COO 800 m/mm	11.00	12.96	Italy CPT	Senegal
	Fresh - guiled	600-800 g/pc 800-1000	11.00	12.96 14.02 +	italy CPT	Senegal
		1000-2000	11.00	12.96		
	Fresh- whole	600-800 g/pc	9.27	10.93 +	FCA	Spain
		800-1000 1000-2000	11.95 11.95	14.08 + 14.08 +		
Sand steenbras/	Fresh	300-500 g/pc	9.00	10.61 +		Morocco
Marbré/ Herrera		500/700	9.01	10.62 -		
Lithognathus mormyrus		700/1000	9.10	10.72 +		
		Mixed	8.77	10.34		
FLATFISH					De	cember 2017
Turbot/Rodaballo	Fresh - whole	0.5-1 kg/pc	7.45	8.78	Spain CIF	Spain
Psetta maxima	farmed	1-2	7.50	8.84		
		2-3 3-4	7.70	9.07		
	Fresh - whole	< 0.5 kg/pc	9.70 9.10	11.43		Netherlands
	wild	0.4-0.6	3.90	4.60		literionaliae
		0.5-0.8	15.98	18.83		
		0.5-1	11.85	13.97		
		0.8-1 1-2	10.70 12.85	12.61		
		2-3	13.50	15.91		
		3-4	23.20	27.34		
	Fresh - whole	4-6 0.4-0-6 kg/pc	27.95 8.53	32.94 10.05	Italy CPT	Spain/Portugal
	farmed	0.6- 0.8	8.33	9.82 +		Spain/P Ortugal
		0.8-1	8.65	10.19 +		
		1-1.5	8.22	9.69 +		
		1.5-2 2-2.5	8.20 8.85	9.66 + 10.43 -		
		2.5-3	10.10	11.90 +		
		3-4	11.36	13.39 -		
		0.5-1	8.90			Netherlands
		0.7-1 1-2		12.27 + 13.72 +		
		2-3	11.81			
		3-4		15.09 *		
	Freeh autted	> 4	26.00	30.64 +		
	Fresh - gutted	0.7-1kg/pc 1-2	9.07 10.36	10.69 + 12.21 +		
Sole/Sole/	Fresh - whole	< 175 g/pc	13.00	10.80	Spain CIF	Netherlands
Lenguado	wild	170-200		15.79		
Solea vulgaris		200-300 200-250		17.15 20.57		
		300-500		20.57 21.69		
		400-500		21.98		
	French and all	500-600	20.00		ł	<b>F</b> eering
	Fresh - whole wild	200-300 g/pc 300-400	17.70 22.45			France
		No. 3		17.60	Italy CPT	1
		No. 4		13.55		
	Fresh - whole	No. 5 No. 2	6.20 15.60	7.31 18.39 -	4	Netherlands
		No. 3		15.00 -		riethendhus
		No. 4	13.76	16.22 +	l	
	Fresh - gutted	No. 2		15.51 -		
		No. 3		13.81 - 12.17 -		
		No. 4 No. 5		12.17 - 11.89 +		1

Food and Agricult Organization of th United Nations	ure le	EUROPEAN PRICE REPORT				
Fish Species Trade Name	Product Form	Grading	Price per kg As stated EUR USD	Reference & Area	Origin	
FLATFISH (cont.)				De	cember 2017	
Sole/Sole/	Fresh - whole	No. 2	<b>14.91</b> 17.57	Italy CIF	Netherlands	
Lenguado		No. 3	<b>14.15</b> 16.68			
Solea vulgaris		No. 4	<b>9.92</b> 11.69			
European plaice/	Fresh - whole	300-400 g/pc	<b>3.80</b> 4.48	Spain CIF		
Plie d'Europe/ Solla europea		400-600 > 600	<b>5.00</b> 5.89 <b>5.40</b> 6.36			
Pleuronectes platessa	IQF, white skin-on, 25% glaze	No. 2	<b>3.70</b> 4.36 +	Netherlands FOB	-	
r iouronooloo platooou	IQF skin-off, 25% glaze		<b>4.10</b> 4.83 +	for Italian market		
European Flounder/	Fresh - fillets skin-on	Large	<b>3.75</b> 4.42	Italy CPT	1	
Flet d'Europe/	skinless	Large	<b>5.75</b> 6.78			
Platija europea	whole		<b>2.19</b> 2.58	l		
Platichthys flesus			<b>1.51</b> 1.78 <b>1.65</b> 1.94 *	FCA CPT	Denmark	
Yellowtail flounder/	Frozen- whole	Large	2.06 <b>2.43</b>	Europe CIF	North Atlantic	
Limande à queue jaune/		Largo	2.00 2.00		i torar / tarnio	
Limanda						
Limanda ferruginea						
Common dab/ Limande/	Frozen- whole	Small	2.25 <b>2.65</b>			
Limanda		Large	2.62 <b>3.09</b>			
Limanda limanda Greenland Halibut/	Fillet - skinoff, boneless,		No quotations	Denmark FOB	Greenland	
Reinhardtius	blockfrozen			Denmark 1 0D	Greenland	
hippoglossoides						
TUNAS/BILLFISHE	S			De	cember 2017	
Tuna/Thon/Atún	Skipjack - whole		1.44 <b>1.70</b> -	Bangkok CFR	Western/Centra	
Thunnus spp.	Chipjack Whole		1.44	Dunghon of th	Pacific Ocean	
	Skipjack - whole		1.61 <b>1.90</b> -	Ecuador	Eastern Tropica	
	Yellowfin - whole		1.87 <b>2.20</b> -	ex-vessel	Pacific Ocean	
	Skipjack - whole		<b>1.48</b> 1.74 -	Seychelles	Indian Ocean	
	Yellowfin - whole		<b>2.20</b> 2.59 - <b>1.45</b> 1.71 -	FOB Abidjan	Atlantia Occan	
	Skipjack - whole Yellowfin - whole	> 10 kg	<b>1.45</b> 1.71 - <b>2.30</b> 2.71 -	ex-vessel	Atlantic Ocean	
	Skipjack - whole	1.8-3.4 kg/pc	<b>1.70</b> 2.00 -	Spain CFR	Various origins	
	Yellowfin - whole	> 10 kg	<b>2.40</b> 2.83 -		_	
	Skipjack - cooked & cleaned	double cleaned	6.53 <b>7.70</b> =	Italy DDP	Solomon Island	
	loins - vacuum packed			4		
	Yellowfin - cooked & cleaned	double cleaned	6.95 <b>8.20</b> =		Kenya/Mauri-	
	loins - vacuum packed Skipjack	> 1.8 kg/pc	1.74 <b>2.05</b> =	Tunisia CFR	tius/Solomon Is Ivory Coast	
	Chipjach	2 1.0 kg/p0	1.46 <b>1.73</b>		Ghana	
	Yellowfin- whole	> 10 kg	<b>2.60</b> 3.06 *	Spain DAT	Atlantic Ocean	
		3-10 kg/pc	<b>1.77</b> 2.09 *	1		
	Yellowfin- frozen loins		6.20 <b>7.32</b> *	DDP	Eastern Pacific	
	Skipjack - whole	> 3.5 kg	<b>1.80</b> 2.12 *	DAT	Atlantic Ocean	
	Skipjack- frozen loins Bigeye- frozen loins		6.77 7.97 * 6.02 7.10 *	DDP	Eastern Pacific	
	Bigeye- whole	> 10 kg	<b>2.23</b> 2.62 *	DAT	Atlantic Ocean	
	Skipjack - whole		1.78 <b>2.10</b> -	Europe CFR	Ecuador	
	Yellowfin - pre-cooked loins	double cleaned	6.36 <b>7.50</b> -	]		
		single cleaned	5.93 <b>7.00</b> -	4		
Our and the later of the	Skipjack - pre-cooked loins		5.26 <b>6.20</b> -	Francis I. I. I.	A41	
Swordfish/Espadon/ Pez espada	Fresh- whole		<b>14.20</b> 16.74 =	France, wholesale	Atlantic	
<b>Pez espada</b> Xiphias gladius	Frozen- filet, vacuum Fresh - gutted	< 12 kg/pc	<b>8.40</b> 9.90 = <b>6.98</b> 8.23 -	Italy FCA	Spain	
sagando gidando	Whole Mediterranean	13-18	<b>7.04</b> 8.30 +			
		19-25	<b>7.04</b> 8.30 +			
		26-35	<b>7.00</b> 8.25 -	]		
	Whole Atlantic	19-25	<b>6.26</b> 7.38 =		Morocco	
		<b>aa a a</b>				
		26-35 36-50	<b>6.62</b> 7.80 + <b>6.62</b> 7.80 +			

Food and Agricultu Organization of the United Nations	EUROPEAN PRICE REPORT						
Fish Species Trade Name	Product Form	Grading	Price As stated	e per k EUR	sg USD	Reference & Area	Origin
SMALL PELAGICS						De	cember 2017
Mackerel/Maquereau/	Fresh - whole			2.85	3.36	Italy CPT	Belgium
Caballa				2.26	2.66 -		UK
Scomber scombrus				2.90	3.42 +		Norway
				2.91	3.43 +		France
		4-6 pc/kg		2.11	2.49 +		
	Fresh - Fillets			4.59	5.41 +		
	butterfly cut			4.62	5.44 +		
Indian mackerel/	Whole, IQF	1-6 pc/kg		0.93	1.10 *	Tanzania CIF	Yemen
Maquereau des Indes	Whole, frozen block			0.89	1.05 *		
Caballa de la India Rastrelliger kanagurta							
Mackerel/Maquereau/	Whole	3-4 pc/kg		1.05	1.24	Spain FOB	Spain
Caballa							
Scomber scombrus							
Horse Mackerel/	Whole	> 24 cm/pc		1.23	1.45	Morocco FOB for	Morocco
Chincard/ Jurel						European market	
Trachurus spp							
Herring/Hareng/Arenque	Fresh - fillet			2.49	2.93 -	Italy CPT	Denmark
Clupeidae	Fresh - whole	250-300 g/pc		0.72	0.85 -	Russian Fed.	Russian Fed.
		> 350		1.52	1.79	wholesale Moscow	4
		> 25 > 300		0.75 0.48	0.88 0.57 -	Russian Fed. wnoiesaie	
		> 300 > 250		0.48	0.57 -	Vladivostok	
		70-100 g/pc		0.25	0.29 -	Poland FOB	Baltic
Sprat/Sprat/Espadín				0.15	0.18 +		
Sprattus sprattus							
Sardine/Sardine/ Sardina	Fresh - whole			0.88	1.04 -	Italy CPT	Croatia
				1.42	1.67 *		Spain
Sardina pilchardus				1.00	1.18		Italy
	<b>_</b>			1.95	2.30		France
	Fresh - fillet			4.43	5.22		
				3.60 3.80	4.24 4.48 -	FCA	UK Spain
	Whole, IQF, 3% glaze			1.06	1.25 -		Croatia
	H& G			6.00	7.07 =	СРТ	Italy

Food and Agricultu Organization of th United Nations	ие е	EUROPEAN PRICE REPORT						
Fish Species	Product Form	Grading	Price per kg	Reference	Origin			
Trade Name			As stated EUR USD	& Area				
CEPHALOPODS				De	cember 2017			
Squid/Encornet/Calamar Loligo spp.	Whole	S (< 18 cm) M (18-25) L (25-30)	6.30 7.42 + 7.35 8.66 + 7.55 8.90 +	Italy CIF	South Africa			
		XL (>30) S (< 18 cm) M (18-25) L (25-30)	7.55         8.90 +           6.30         7.42 *           7.10         8.37 *           7.30         8.60 *	Europe CFR	-			
	-	XL (>30) S (< 18 cm) M (18-25)	7.30         8.60 *           6.77         7.98 -           7.85         9.25 +	Italy EXW				
	Frozen whole, block frozen	11-14 cm < 5 6-15 10-40 > 40	2.80 <b>3.30</b> 6.19 <b>7.30</b> 5.43 <b>6.40</b> 3.86 <b>4.55</b> 3.35 <b>3.95</b>	Europe CIF	USA India			
Loligo gayi	Whole	18-22 cm 15-18 12-16	7.65         9.02           5.50         6.48           4.31         5.08	Italy EXW	Falkland/ Malvinas Isl.			
	Squid tentacles Whole, thawed		<b>18.42</b> 21.71 * <b>5.36</b> 6.32 *	CPT	Argentina			
Loligo vulgaris	Fresh - whole	100-300 g/pc 300-400 400-600 600-1000	14.55         17.15           11.50         13.55           12.45         14.67           13.50         15.91	Italy FCA	Morocco			
		< 100 g/pc 100-300 300-500	4.55         5.36 +           6.16         7.26 -           8.00         9.43           10.25         12.08 -	СРТ	UK Croatia			
	Whole, IWP, block	100-200 g/pc 21-25 cm	6.32 7.45 - 9.90 11.67 +	CIF	France Morocco			
		16-20 cm	9.50 11.20 9.20 10.84 9.61 11.33 +	FOB				
		11-15 cm	<b>8.60</b> 10.14 = <b>8.20</b> 9.66	FOB				
	Whole, block	16-20 cm 21-25 cm	9.00         10.61           7.90         9.31           8.57         10.10	CIF				
		6-10 cm	8.19 9.65 7.54 8.89	FOB				
	Thawed	21-25 cm 11-25 cm	7.91 9.32 + 9.74 11.48 9.55 11.26	CIF CPT				
		100-200 g/pc	<b>8.00</b> 9.43 =	1	France			

Food and Agricult Organization of th United Nations	are e	EUROPEAN PRICE REPORT					
Fish Species Trade Name	Product Form	Grading	Price per kg As stated EUR USD	Reference & Area	Origin		
CEPHALOPODS (c	ont.)			Dec	cember 2017		
Squid/Encornet/Calamar Loligo vulgaris	Whole	2 small 3 small 4 small small	6.00 7.07 = 5.80 6.84 = 4.50 5.30 = 7.00 8.25 =	Mauritania FOB for European market	Mauritania		
Loligo forbesi	Fresh - whole	medium large 300-700 g/pc	<b>7.40</b> 8.72 = <b>7.40</b> 8.72 = <b>15.80</b> 18.62	Italy CPT	Portugal		
Loligo duvaucelli	Whole block	300-700 g/pc	4.37 5.15 *	Europe CIF	India		
-	Whole cleaned,	< 5 < 10 11-20 21-40	3.56 <b>4.20</b> 4.75 <b>5.60</b> 4.49 <b>5.30</b> 3.31 <b>3.90</b>	Germany CFR			
Squid/Encornet/Calamar Loligo chinensis		< 3 3-6 6-10 10-15	3.94       4.65         3.22       3.80         2.80       3.30         2.46       2.90		China		
Dosidicus gigas	Raw fillet	15-20 2-4 kg/pc	2.12 <b>2.50</b> 0.84 <b>0.99</b>	Europe CFR	Chile		
		0.	1.44 <b>1.70</b>		Peru		
	Raw tentacle	1-2, 2-3 kg/pc < 1, 1-2	0.84 <b>0.99</b> 1.36 <b>1.60</b>		Chile Peru		
	Raw wings	> 2	1.40 <b>1.65</b> 0.51 <b>0.60</b>	•	Chile		
	whole without cartilage		1.06 <b>1.25</b>	•	Peru		
	Necks		0.55 0.65		Chile		
	open with cartilage		1.36 <b>1.60</b>	]	Peru		
	Darum membraneless		5.09 6.00	-			
	Boiled wings - skin-on Squid rings - thawed		1.95 <b>2.30</b> <b>4.14</b> 4.88 +	Italy CPT	4		
	Squid stripes - thawed		<b>2.64</b> 3.11 +				
	Squid tentacles		<b>2.89</b> 3.41 +				
Octopus/Poulpe/Pulpo Octopus vulgaris	Whole- FAS	T3 T5	<b>12.20</b> 14.38 <b>11.09</b> 13.07		Morocco		
	Whole, cleaned, thawed		<b>11.85</b> 13.97 +				
	Whole, thawed	Т6 Т5	<b>10.30</b> 12.14 + <b>11.30</b> 13.32 *				
	Whole, bloc	Т6	8.44 9.95 8.90 10.49 +	FOB CIF			
		Τ7	<b>8.20</b> 9.66 + <b>7.71</b> 9.09	FOB			
	Fresh	T1	<b>11.00</b> 12.96 -	CPT	Italy		
		T5 T6	<b>8.88</b> 10.47 <b>8.42</b> 9.92	FCA	Portugal		
		T4	<b>8.88</b> 10.47 *		Spain		
	Whole - FAS	T1	<b>14.25</b> 16.79 +	Morocco FOB,	Morocco		
		T2 T3	<b>13.25</b> 15.62 + <b>12.25</b> 14.44 +	for Spanish market			
		T4 T5	<b>11.25</b> 13.26 + <b>10.50</b> 12.37 +				
	Sushi slice	7 g/pc	14.41 <b>17.00</b> +	Europe CFR	Indonesia		
	100% net weight	9 g	14.41 <b>17.00</b> +	4			
	boiled cut 100% net weight		8.77 <b>10.35</b> +				
	Flower type	1-2 kg/pc	4.75 <b>5.60</b> +				
	90% net weight	>2 T3	5.34 <b>6.30</b> - 12.04 <b>14.20</b> +	Mauritania FOB	Mouritonia		
	Frozen in land, pots and glaciers, 1° and 2°	T3 T4 T5	12.04 <b>14.20</b> + 11.19 <b>13.20</b> + 10.26 <b>12.10</b> +	Mauntania POB	Mauritania		
		Т6 Т7	8.75 <b>10.33</b> + 8.49 <b>10.01</b> +				
	FAS	T8 T3	8.04 9.49 + 11.87 14.00 +	{			
		T3	11.87 <b>14.00</b> + 11.02 <b>13.00</b> +				
		Т5	10.09 <b>11.90</b> +				
		Т6	8.58 <b>10.13</b> +				
		T7	8.32 <b>9.81</b> +				
	1	T8	7.87 <b>9.29</b> +				

Food and Agriculture Organization of the United Nations		EUROPEAN					
		PRIC	CE REPOR	1			
Fish Species	Product Form	Grading	Price per kg	Reference	Origin		
Trade Name			As stated EUR USD	& Area			
CEPHALOPODS (	cont.)			De	cember 2017		
Octopus/Poulpe/Pulpo	Fresh		<b>3.25</b> 3.83 -	Italy CPT	Croatia		
Eledone moschata			<b>3.45</b> 4.07	FCA	France		
			<b>4.20</b> 4.95	CPT	Italy		
		extra	<b>3.60</b> 4.24 - <b>10.44</b> 12.30 +	FCA	Spain Croatia		
		small	<b>7.52</b> 8.86 -		Croatia		
		medium	<b>3.64</b> 4.29 -				
	Frozen	80-120 g/pc	<b>4.70</b> 5.68 -		Tunisia		
		50-80	<b>5.35</b> 5.90				
		< 50	<b>5.50</b> 6.07				
	Fresh		<b>8.50</b> 10.02 =	France, wholesale	Europe		
	Frozen		<b>7.50</b> 8.84 =				
Cuttlefish/Seiche/	Whole, cleaned, IQF	< 10 pc/kg	5.51 <b>6.50</b>	Germany CFR	India		
Sepia	20% glaze	11-20	5.51 <b>6.50</b>				
Sepia spp.	Fresh - whole	300-500 g/pc 200-300	<b>4.92</b> 5.80 <b>4.05</b> 4.77 -	Italy CPT	France/UK		
		500-1000	<b>4.03</b> 4.77 - <b>4.76</b> 5.61 -				
	Fresh - whole, superior	300-500 g/pc	<b>6.97</b> 8.21				
		500-1000	<b>7.00</b> 8.25				
	Frozen- whole	50-100 g/pc	4.29 <b>5.06</b> *	CFR	Yemen		
		100-200	4.32 <b>5.10</b> *				
		200-300	4.29 <b>5.06</b> *				
		300-500	4.37 <b>5.15</b> *				
		400-600	4.29 <b>5.06</b> *				
		600- 1000	4.29 <b>5.06</b> *				
		500-1000 1000- 2000	4.37 <b>5.15</b> * 4.32 <b>5.10</b> *				
		200- 300 g/pc	4.75 <b>5.60</b> *	Europe CIF	4		
		300- 500	4.80 <b>5.66</b> *				
		500- 1000	4.80 <b>5.66</b> *				
		300-500 g/pc	<b>5.03</b> 5.93 *	Italy CIF	Oman		
		500-1000	<b>5.03</b> 5.93 *				
		1000-2000	<b>5.03</b> 5.93 *				
	IQF, cleaned, 20% glaze	100-200 g/pc	<b>7.72</b> 9.10 +	FOB	Morocco		
		200-300 300-400	<b>7.00</b> 8.25 <b>7.72</b> 9.10 +				
		400-600	<b>7.72</b> 9.10 + <b>7.00</b> 8.25				
		600-800	<b>7.00</b> 8.25				
	Frozen, whole block	< 10 pc/kg	4.83 <b>5.70</b> -	Europe	India		
		11-20	4.54 <b>5.35</b> -				
			5.30 <b>6.25</b> =	CIF			
	Frozen, whole block, cleaned		6.33 <b>7.47</b> -				
	Whole, cleaned, 5*4 kg block	5-7 pc/kg	6.61 <b>7.80</b> -	CFR			
	10% glaze	8-12	5.30 <b>6.25</b> -				
		13-20	4.62 5.45 -	4			
	Whole, cleaned, 10kg pack	5-7 pc/kg	5.51 <b>6.50</b> +				
	25% glaze, IQF	8-12	5.09 <b>6.00</b> +				
	Fresh- whole, cleaned		<b>13.50</b> 15.91 =	France wholesale	France		
			<b>13.50</b> 15.91 <b>=</b>		Europe		
	Frozen, whole		<b>3.20</b> 3.77 =				
	Frozen, slices		<b>9.00</b> 10.61 =		1		

Food and Agriculture Organization of the United Nations		EUROPEAN						
		PRICE REPORT						
Fish Species	Product Form	Grading	Price per k	g	Reference	Origin		
Trade Name			As stated EUR	USD	& Area			
CRUSTACEANS					Dec	cember 2017		
Whiteleg shrimp/	PD, chemical treatment	31-40 pc/lb	8.73	10.30 -	Europe CFR	Indonesia		
Crevette pattes	100% net weight	41-50	8.18	9.65 -				
blanches/Camarón	treated with non-phosphate	51-60	7.88	9.30 -				
patiblanco Penaeus vannamei		61-70 71-90	7.54 7.29	8.90 - 8.60 -				
Penaeus vannamer		91-120	6.95	8.20 -				
	PUDT, 6*2 block,	51-60 pc/kg	7.46	8.80 =		India		
	100% net weight	61-70	7.21	8.50 =		india		
	, see the second s	71-90	6.95	8.20 =				
	PD, 6*2 block,	31-40 pc/lb	10.00	11.80				
	100% net weight	41-50	9.16	10.80				
		51-60	8.65	10.20				
		61-70	7.97	9.40				
	PD, IQF 20 % glaze, treated	26 – 30 pc/ lb	9.75	11.50 *	Germany CFR			
		31 – 40	9.33	11.00 *				
		41 – 50	8.39	9.90 *				
		51 - 60	7.93	9.35 * 8.00 *				
	PD, cooked, IQF, 20 % glaze	61 - 70 60 – 80 pc/ lb	7.54	8.90 * 7.40 *		Vietnam		
	Head-on, Shell-on	30-40 pc/kg	9.10	8.75	South/Central	Central Americ		
	head-on, shell-on	40-50	6.02	7.10	America CIF	Central Americ		
		50-60	7.20	6.35	for European main			
		60-70	6.80	6.10	ports			
		70-80	6.30	5.85				
		80-100	4.83	5.70				
		> 100	4.15	4.90				
Giant river prawn/	HLSO Easy peel,	<5 pc/lb	9.33	11.00 *	Germany CFR	Bangladesh		
Bouquet géant/	IQF, 25 % glaze, 75 % net	6-8	7.80	9.20 *				
Langostino de río	weight	8- 12	7.12	8.40 *				
Macrobrachium		13- 15	6.82	8.05 *				
rosenbergii Argentine red shrimp/	Head-on, shell-on	10-20 pc/kg	7.60	8.96 +	Spain EXW	Argentina		
Salicoque rouge/		20-30	7.30	8.60 +	•	, agerment		
d'Argentine/Camarón		30-40	7.20	8.49 =				
langostín argentino		40-60	7.20	8.49 =				
Pleoticus muelleri		21-25 pc/kg	9.38	11.06	Europe CIF			
		31-40	9.38	11.06				
	Tails		5.29	6.24 +				
Scarlet shrimp/	Head-on, shell-on	8-12 pc/lb	26.09	30.78		Suriname		
Gambon écarlate/		30-40	14.70	17.34				
Gamba carabinero								
Plesiopenaeus edwardsianus								
Black tiger/Crevette	Headless	8-12 pc/lb	11.28	13.30	Russian Fed. CFR	Bangladesh		
tigrée/Camarón tigre	30% glaze, IQF	13-15		10.80 =		-		
Penaeus monodon		16-20	9.03	10.65 =				
		21-25	8.94	10.55 =				
		26-30	8.82	10.40 =				
	Headless, shell-on, block	13-15 pc/kg	10.34	12.20	Europe CFR	Belgium		
	frozen	16-20	10.34	8.40				
		21-30	7.12	7.10				
		26-30	6.02	7.50				
	1	31-40	6.36	7.10				
	HOSO, net weight, net count	10-20 pc/kg	13.56	16.00		India		

Food and Agricultu Organization of th United Nations	ire e	EUROPEAN PRICE REPORT					
Fish Species	Product Form	Grading	Price per kg	Reference	Origin		
Trade Name			As stated EUR USD	& Area			
CRUSTACEANS (c	ont.)			De	cember 2017		
Deep-water rose shrimp/	Fresh - Peeled tail	Mixed	<b>10.50</b> 11.74	Italy CPT	Italy		
Crevette rose du large/	Dealed 25% slave IOF	100 100 poller	<b>10.25</b> 12.08 -	-	Croatia		
Gamba de altura/ Parapenaeus longirostris	Peeled, 25% glaze, IQF	160-180 pc/kg 220-280	<b>9.60</b> 11.31 <b>8.88</b> 10.47		Tunisia		
r arapenaeus iongirostris	Farmed, organic, cooked	20-30 pc/kg	<b>26.00</b> 30.64 =	France, wholesale	Madagascar		
	r anneu, organic, cookeu	30-40	<b>22.00</b> 30.64 = <b>22.00</b> 25.93 =	Trance, wholesale	Madagascal		
		40-50	<b>16.50</b> 19.45 =				
	Farmed, cooked	40-50	<b>15.50</b> 18.27 =				
	Fresh, organic, shell-on	32-34 pc/kg	<b>28.00</b> 33.00 =				
Northern prawn/	Fresh	90-120	<b>24.85</b> 29.29	Spain CIF	Denmark		
Crevette nordique/		100-200	<b>23.94</b> 28.21	opunion			
Camarón norteño		150-250	<b>23.11</b> 27.24				
Pandalus borealis							
Common shrimp/	Fresh, shell-on		<b>44.70</b> 52.68		Netherlands		
Crevette grise/Quisquilla							
Crangon crangon	Head-on, shell-on		<b>11.70</b> 13.79				
	Fresh, shell-on	42-49 pc/kg	<b>13.00</b> 15.32 =	France, wholesale	Europe/		
	Frozen, cooked, wild		<b>16.00</b> 18.86 =		Northern Europe		
Norway lobster/	Fresh - Whole	5-16 pc/kg	<b>25.00</b> 29.46 <b>=</b>		France		
Langoustine/Cigala		16-20	<b>22.00</b> 25.93 =				
Nephrops norvegicus		20-30	<b>17.00</b> 20.04 =				
	Frozen- Whole, cooked	30-40 20-40	<b>14.50</b> 17.09 = <b>20.00</b> 23.57 =	4	Furana		
	Fresh - Whole, raw, bulk	20-40	<b>19.37</b> 22.83 +	Retail	Europe		
	Fresh - Whole, cooked bulk		<b>21.10</b> 24.87 +				
	Fresh - Whole	3-5 pc/kg	na	Spain DDP	Netherlands		
	4X1.5 kg	4-7	<b>19.50</b> 30.27				
	47.1.5 kg	6-9	<b>21.31</b> 26.06				
		8-12	<b>19.35</b> 20.59				
		11-15	<b>14.50</b> 22.66				
		16-20	<b>16.25</b> 19.15				
		20-30	<b>12.40</b> 14.61				
		31-40	<b>10.50</b> 12.37				
	Tails	41-50 40-60	<b>8.52</b> 10.04 <b>13.35</b> 15.73				
	Whole	00 pc/kg	<b>17.20</b> 20.27 +	Spain CIF	Scotland		
		0	<b>14.20</b> 16.74 +				
		1	<b>12.70</b> 14.97 +				
		2	<b>9.90</b> 11.67 -				
		3	<b>8.90</b> 10.49 +				
		4 5	6.70 7.90 - 6.10 7.19 -				
	Fresh - whole	5-9 pc/kg	<b>21.00</b> 24.75	1	Netherlands		
		11-15	<b>14.45</b> 17.03				
		16-20	<b>11.45</b> 13.49				

Food and Agricultu Organization of the United Nations		EUROPEAN PRICE REPORT						
Fish Species	Product Form	Grading	Price per kg	Reference	Origin			
Trade Name			As stated EUR USD	& Area				
CRUSTACEANS (co	ont.)			De	cember 2017			
Norway lobster/		20-30	<b>8.64</b> 10.18	Spain CIF	Netherlands			
Langoustine/Cigala		31-40	<b>6.17</b> 7.27					
Nephrops norvegicus	Fresh - whole, head	41-50 6-9 pc/kg	<b>5.81</b> 6.85 <b>21.36</b> 25.17 +	Italy CPT	Denmark/			
	riesii - whole, head	6-9 рс/кg 11-15	<b>15.17</b> 17.88 +		UK			
		16-20	<b>10.14</b> 11.95 -		UIX			
		21-30	<b>7.91</b> 9.32					
		31-40	<b>5.97</b> 7.04 +					
		41-50	<b>4.76</b> 5.61 -					
European lobster/	Live - bulk	400-600 g/pc	<b>32.00</b> 37.71 +	France delivered	Ireland			
Homard européen/		600-800	<b>32.00</b> 37.71 +	to French vivier				
Bogavante	Fresh - whole	Large	<b>27.50</b> 32.41	Italy CPT	UK			
Homarus gammarus		small	<b>29.49</b> 34.76					
		400-600 g/pc	<b>26.45</b> 31.17 +					
		600-800	<b>26.45</b> 31.17 +					
		800-1000	<b>25.69</b> 30.28 +					
American lobster/	Live hard shell	> 1kg	<b>25.77</b> 30.37 + <b>14.01</b> 16.51 -		Canada			
American lobsten/		> 3000g	<b>14.51</b> 10.01 +		Canada			
Homard américain/	Live hard shell	450-550 g	<b>11.65</b> 13.73 +		USA			
Bogavante americano	Live soft shell		<b>11.40</b> 13.44 +					
- Homarus americanus	Popsicle	< 450 g/pc	CAN 23.00 20.26 17.65	Canada FOB	Canada			
		(canner size)		for European mkt				
		> 450	CAN <b>26.00</b> 20.26 17.65					
		(market size)						
	Whole cooked netted lobster	canners	CAN <b>18.00</b> 14.03 12.22	Europe CIF				
		market	CAN <b>25.00</b> 19.48 16.97					
Caribbean spiny lobster/	Tails	5-6 oz	28.97 <b>34.17</b> =	Europe CIF	Nicaragua			
Langouste blanche/ Langosta común del		7-9 oz	28.50 <b>33.62</b> -					
Caribe		10-24 oz	26.64 <b>31.42</b> -					
Panulirus argus	Whole, raw		14.41 <b>17.00</b> *					
	Cooked		16.11 <b>19.00</b> *					
Scalloped spiny lobster/	Whole	100-200g	10.22 <b>12.05</b> *	Taiwan CIF	Yemen			
Langouste festonnée/		200-300	13.14 <b>15.50</b> *					
Langosta festoneada		> 300	15.09 <b>17.80</b> *					
Panulirus homarus								
Edible crab/Tourteau/	Live	T2	<b>2.93</b> 3.45 +	France Auction	France			
Buey de mar		13-16 cm	<b>2.93</b> 3.45 +					
Cancer pagurus								
Spinous spider crab/	Fresh - female		<b>5.30</b> 6.25	Italy CPT	UK			
Araignée européenne/	male		<b>4.50</b> 5.30		L			
Centolla europea/	female		<b>2.74</b> 3.23 -		France			
Maja squinado	male	amell	<b>2.65</b> 3.12 -		1			
	Fresh-female male	small small	<b>3.68</b> 4.34 <b>3.75</b> 4.42					
Snow crab/ crabe des	male Frozen- meat	Sindli	<b>3.75</b> 4.42 14.41 17.00	Europe CIF	Chile			
neiges/ Cangrejo de las	T VET Meal		14.41 17.00					
Chionoecetes opilio					1			

Food and Agricult Organization of th United Nations	1e <sup>777</sup>	EUROPEAN PRICE REPORT					
Fish Species	Product Form	Grading	Price per kg	Reference	Origin		
Trade Name			As stated EUR US	D & Area			
BIVALVES				De	ecember 201		
<b>Oyster/Huître/Ostra</b> Crassostrea gigas	Live	No. 3	<b>4.60</b> 5.4	42 + France prod. Price. average export pric			
		60-100 g/pc	<b>17.50</b> 20.6		Netherlands Italy		
Ostrea edulis		95-110 g/pc >130	<b>17.65</b> 20.8 <b>14.62</b> 17.2		Netherlands		
Mussel/Moule/Mejillón Mytilus edulis	Live - Bottom mussel	Bulk	<b>2.10</b> 2.4	France wholesale	France Netherlands		
Mytilus galloprovincialis	Live - Rope	60-80 pc/kg		36 =	Spain		
ny inao ganopi o vinoiano	Fresh	20-25 pc/kg 25-30 30-40	no quotation	Spanish market EXW			
	Freeh whole	40-70	102 0.0		ltob i		
	Fresh - whole			26 = <b>Italy</b> CPT 53 + FCA	Italy Spain		
				96 + CPT	Spain		
	skin-packed			53 = FCA			
			<b>2.15</b> 2.5	53 CPT			
Mytilus chilensis	IQF - shell-off, 7% glaze	200-300 pc/kg	<b>2.90</b> 3.4	2 + CIF	Chile		
	Cooked mussel meat IQF	100-200 pc/kg	2.84 <b>3.3</b>	5 France CIF			
		200-300	2.54 <b>3.0</b>	00			
		300-500	2.29 <b>2.</b> 7				
	Cooked mussel whole shell, IQF	80-100 pc/kg	1.87 <b>2.2</b>		_		
Mussel/Moule/Mejillón	IQF mussel meat		2.52 <b>2.</b> 9	97 Europe CFR	Chile		
Mytilus chilensis	Whole, Vacuum Packed with Sauces		1.92 <b>2.2</b>	27			
	Vacuum Packed without Sauces		2.68 <b>3.1</b>	6			
	IQF Half Shell Mussels		3.38 <b>3.</b> 9				
Razor shell/Couteau/	Fresh	S	<b>7.50</b> 8.8	34 Spain CIF	Ireland		
Navajas - Solenidae		М	<b>8.60</b> 10.1				
		L	<b>10.25</b> 12.0	08			
	Live	10-12 cm/pc	<b>3.80</b> 4.4	18	Netherlands		
Scallops		10-20	16.19 <b>19.1</b>	0 Europe CIF	US		
		20-30	14.77 <b>17.4</b>	2	_		
Great atlantic scalop/	Fresh whole shell, roe-on		<b>3.80</b> 4.4	+8 + France wholesale	France		
Coquille-St- Jacques/	Fresh whole shell, roe-off		<b>4.40</b> 5.1	9 +			
Vieira	Fresh, meat, roe-on		<b>30.20</b> 35.5	59 +			
Pecten maximus	Frozen, meat, roe-on		<b>23.10</b> 27.2	22 =	Europe		
	Frozen, meat, roe-off		<b>21.50</b> 25.3	34 =			
	Fresh, whole shell, bulk, roe-on		<b>41.19</b> 48.5	55 + Retail			
	Fresh, whole shell, bulk, roe-off		<b>7.24</b> 8.5	53 +			
Lyrate hard clam/			1.31 <b>1.</b> 5	5	Vietnam		
<b>cythérée lyre</b> Meretrix lyrata	Cooked		1.31 <b>1.5</b>	55 * Europe CIF	1		
Hard clam/ Praire			<b>10.00</b> 11.7	9 = <b>France</b> wholesale	France		
			10.00 11.7		Tanoo		
Chirla mercenaria							
Mercenaria mercenaria							
Japanese carpet shell		Large	<b>11.00</b> 12.9	96 =			
Palourde japonaise/							
almeja japonesa							
Venerupis philippinarum	1						

Food and Agricultu Organization of th United Nations			OPEAN CE REPOR	1	~
Fish Species Trade Name	Product Form	Grading	Price per kg As stated EUR USD	Reference & Area	Origin
SALMON				De	cember 2017
Atlantic salmon/	Fresh - gutted, head-on	2-3 kg/pc	<b>6.52</b> 7.69 -	France wholesale	Norway
	riesh - galled, nead-on	3-4	<b>7.39</b> 8.71 -	Trance wholesale	Norway
Saumon de l'Atlantique/					
Salmón del Atlántico Salmo salar		4-5 5-6	<b>8.27</b> 9.74 + <b>8.45</b> 9.96 -		
Saimo Salai		6-7	<b>8.53</b> 10.05 -		
		2-3 kg/pc	<b>6.96</b> 8.20 -	1	Scotland
	Superior quality		<b>9.94</b> 11.71 -		
	Smoked- Fillet, vaccuum	1-2 kg/pc	<b>25.50</b> 30.05 =		
	reconstituted sides		40.00 45.04		
	Fresh- Fillet Smoked- Fillet, vaccuum	3-4 kg/pc	<b>12.90</b> 15.21 + <b>23.50</b> 27.70 =		Norway
	reconstituted sides	1-2 kg/pc	<b>23.30</b> 27.70 =		
	Fresh - gutted, head-on,	2-3 kg/pc	<b>11.35</b> 13.38	Spain CIF	Scotland
	Superior quality	3-4	<b>11.35</b> 13.38		
		4-5	<b>11.35</b> 13.38		
		5-6	<b>11.35</b> 13.38		
	Freeh witted band on	6-7	<b>11.35</b> 13.38	Norway FOD	Neman
	Fresh - gutted, head-on	1-2 kg/pc 2-3	NOK <b>35.18</b> 3.56 4.29 - NOK <b>39.11</b> 3.96 4.77 -	Norway FOB	Norway
		3-4	NOK <b>44.50</b> 4.50 5.43 -		
		4-5	NOK 44.93 4.55 5.48 -		
		5-6	NOK <b>45.36</b> 4.59 5.53 +		
		6-7	NOK <b>45.30</b> 4.58 5.53 -		
		7-8	NOK 44.83 4.54 5.47 -		
		8-9 > 9	NOK <b>44.94</b> 4.55 5.48 - NOK <b>45.21</b> 4.57 5.52 -		
	Fresh	3-4 kg/pc	6.90 8.13	Spain CFR	4
	gutted, head-on	4-5 kg/pc	<b>5.85</b> 6.89 -	Tunisia CFR	1
	ganea, noad en	5-6	<b>7.85</b> 9.25		
	IQF - salmon slices		<b>9.73</b> 11.47	Europe CFR	Norway
	Fresh - salmon cubes 8x8x8		<b>9.73</b> 11.47		
Atlantic salmon/	Fresh - Whole - Superior	2-3 kg/pc	<b>4.61</b> 5.43 -	Italy DDP	
Saumon de l'Atlantique/		3-4	<b>4.85</b> 5.72 -		
Salmón del Atlántico Salmo salar		4-5	<b>5.07</b> 5.98 - <b>5.16</b> 6.08 -		
Sallillo Salar		5-6 6-7	<b>5.16</b> 6.08 - <b>5.08</b> 5.99 -		
		7-8	<b>5.07</b> 5.98 -		
		8-9	<b>5.21</b> 6.14 -		
		9-10	<b>5.18</b> 6.10 *		
	Fresh- Whole	3-4	<b>4.68</b> 5.52 -		
		4-5	<b>4.84</b> 5.70 -		
	Fillet, cooked	5-6	<b>4.99</b> 5.88 - <b>5.09</b> 6.00	FCA	Italy
	IQF portion, 10% glazing	100-150 g/pc	<b>9.30</b> 10.96 +		Denmark
	Head-on, gutted, grade 1	6-7 kg/pc	<b>5.08</b> 5.99	Denmark DDP	Chile
	Fillet, interleaved	1-2 lb/pc	<b>4.87</b> 5.74		
		2-4	<b>4.17</b> 4.91		
	Fillet, VAC	1-2 lb/pc	6.10 7.19		
	Fillet IOF	3-4	6.15 7.25	4	
	Fillet, IQF	2-3 lb/pc 4-5	6.15 7.25 6.88 8.11		
	Bits and pieces		6.44 <b>7.60</b>	Europe CIF	1
	scapped meat		4.66 5.50		
Pink saimon/ saumon	green roe- Premium grade		19.16 <b>22.60</b> *	1	USA
Salmón rosado	green roe- Standard grade		12.15 <b>14.33</b> =		
Oncorhynchus gorbuscha					

Food and Agricult Organization of th United Nations	ure e	EUR PRIC	OF CE	PE RI	AN EP	I OR		$\checkmark$
Fish Species	Product Form	Grading		Price	per k	g	Reference	Origin
Trade Name			As st	ated	EUR	USD	& Area	
TROUT							De	cember 2017
Trout/Truite/Trucha	Whole, gutted, fresh on ice	0.25-0.4 kg/pc	HUF	1294	4.12	4.85 -	Hungary ex-farm	Hungary
Salmo trutta	Fillet - farmed	200-400 g/pc			9.10	10.72 =	Italy ex-farm	Italy
	Fresh - farmed	500-700 g/pc			3.70	4.36 =		
Rainbow trout/	Fresh	300-400 g/pc			4.00	4.71 *		
Truite arc-en-ciel/ Trucha arco iris	Gutted	150-300 g/pc 300-500 g/pc			5.00	5.89 * 5.69 *		
Oncorhynchus mykiss	Fresh- whole	300-500 g/pc			4.83 5.20	5.69 6.13 =	France wholesale	France
Choomynonius mykiss	Fillet				6.80	8.01 =	Trance wholesale	Trance
	Fillet, <b>smoked</b>				17.00	20.04 =		
	Whole, gutted, bulk				10.78	12.70 -	Retail	
FRESHWATER FIS	Н		-				De	cember 2017
Carp/Carpe/Carpa	Live	1.2-5 kg/pc	HUF	630	2.01	2.36 -	Hungary	Hungary
Cyprinus spp.	Fresh, whole, gutted, head-off	0.7-4.5 kg/pc	HUF	1121	3.57	4.20	ex farm	Tungary
Cypinido Spp.	Fresh on ice - slices	0.7-4.0 kg/pc	HUF	1507	4.80	5.65 +	EXW	
	Fresh on ice - fillets		HUF	1612	5.13	6.05 -		
Crucian Carp/Carassin	Live	0.45-0.9 kg/pc	HUF	392	1.25	1.47		
Carpín								
Carassius carassius								
Grass Carp/ Carpe	Live	0.8-3 kg/pc	HUF	701	2.23	2.63		
chinoise/Carpa China	Fresh, whole, gutted, head-off		HUF	1093	3.48	4.10		
Ctenopharyngodon idellus								
Bighead carp/Carpe à	Fresh gutted, head-off	0.7-5.0 kg/pc	HUF	694	2.21	2.60		
grosse tête/Carpa	Fresh on ice - slices		HUF	1246	3.97	4.67		
capezona	Fresh on ice - fillets		HUF	1362	4.34	5.11		
Aristichthys nobilis	Live	1-5.5 kg/pc	HUF	420	1.34	1.58		
Nile perch/Perche du	Fillet - skinless	300-500 g/pc			4.66	5.50	EU CFR	Uganda
Nil/Perca del Nilo Lates niloticus	Interleaved, 100% net weight Fresh whole	500-1000			5.47 <b>4.08</b>	6.45	Italy FCA	4
Lates miolicus	yellow	200-400 g/pc 200-400 g/pc			4.08	4.81 - 4.80 -	italy FCA	
	red	200-400 g/pc			3.96	4.67 -		Tanzania
	green	200-400 g/pc			3.97	4.68 -		
	Fresh fillet	200-400 g/pc			5.15	6.07 -		
		400-700			3.88	4.57		
	Fillet - skinless, PBI, IWP	500-1000 g/pc			5.47	6.45	Spain CFR	
Pike perch/Sandre/ -	Fillet - skin-on- Wild		HUF	3858	12.29	14.47	Hungary EXW	Poland
Lucioperca	Fresh on ice- whole, gutted,	0.27-0.85 kg/pc	HUF	2423	7.72	9.09		Hungary
Sander lucioperca	head-on					4.00	<b>9</b>	
Nile Tilapia/Tilapia du	Fillet - skinless, IQF, PBO	5-7 oz/pc			3.85	4.00	Spain CFR	China
Nil/Tilapia del Nilo Oreochromis niloticus	non-treated, 10% glaze							
North African catfish/	Fresh - fillets skinless		HUF	1886	6.01	7.07	Hungary	Hungary
Poisson chat nord-	Fresh - fillets skin-on		HUF	1566	4.99	5.87	ex farm	yur y
africaine/ pez gato	Fresh, whole, gutted, head-off	0.6-1.5 kg/pc	HUF	1262	4.02	4.73		
Clarias gariepinus								
European catfish/	Live	0.8- 4 kg/pc	HUF	1682	5.36	6.31	Hungary	Hungary
Silure glane/Siluro	Fresh on ice - slices		HUF	2408	7.67	9.03	ex farm	
Silurus glanis	Fresh on ice - fillets	_	HUF	1606	5.12	6.02		
Striped catfish/Silure	Fillet, thawed				3.25	3.83 =	Italy CIF	Vietnam
requin/Tiburón pangasio Pangasius	Fillet, IQF, white - 20% glaze	120-170 g/pc			2.02	2.38	CPT	
hunonhthalmus		170-220			2.02	2.38		
	Fillet, IQF, white - 5% glaze	_			3.09	3.64		4
	Fillot IOE white 2004 along	120, 170, 220			1 07	2 20	Spain CED	
	Fillet, IQF, white - 20% glaze Fillet, 100% net weight, IQF	120-170-220 g/pc			1.87 2.12	2.20 2.50	Spain CFR	

Food and Agricult Organization of th United Nations		EUROPEAN PRICE REPORT				
Fish Species	Product Form	Grading	Price per kg	Reference	Origin	
Trade Name			As stated EUR USD	& Area		
NON-TRADITIONAL	L SPECIES			De	cember 2017	
Sturgeon/Esturgeon/	Frozen - Whole	1.5-2 kg/pc	<b>5.00</b> 5.89 =	France CIF	France	
Esturione	Gutted	5-7 kg/pc	<b>6.50</b> 7.66 =			
Acipenseridae	Fillets	200-300 g/pc	<b>11.50</b> 13.55 =			
		800-1000	<b>11.50</b> 13.55 =			
A.baeri	Caviar (Aquitaine) metal boxes		<b>9.50</b> 11.20 =			
Ribbonfish		300-1500 g/pc	<b>2.50</b> 2.95	Europe CFR	Senegal	
Trichiurus lepturus	Whole, IWP	100-200 g/pc	2.97 <b>3.50</b> *	Taiwan CIF	Yemen	
		200-300	2.97 <b>3.50</b> *			
		300-500	2.97 <b>3.50</b> *			
		500-700	2.97 <b>3.50</b> *			
		700-1000	2.97 <b>3.50</b> *			
European eel/	Smoked	Medium	<b>38.00</b> 44.79 =	France wholesale	Europe	
Anguille d'Europe/						
Anguila europea						
Anguilla anguilla						
Dusky grouper	H&G	3-5 kg/pc	4.75 <b>5.60</b> *	Europe CIF	Yemen	
Mérou noir/Mero moreno		> 5	3.77 <b>4.45</b> *			
Epinephelus marginatus						
White grouper/	Whole, gutted	3-5 kg/pc	3.56 <b>4.20</b> *			
werou planc/Unerna de		5-10	3.26 <b>3.85</b> *			
Epinephelus aeneus		> 10	3.26 <b>3.85</b> *			
Crimson jobfish	Whole, gutted	2- 3 kg/pc	2.54 <b>3.00</b> *			
Colas fil/Panchito hebra.		3- 5	2.54 <b>3.00</b> *			
riistipomoides filomontosus		5- 10	2.54 <b>3.00</b> *			
Spangled emperor/	Whole, gutted	1- 2 kg/pc	2.54 <b>3.00</b> *			
Empereur moris/						
Emperador relámpago						
Lethrinus nebulosus						
(Mahi	Whole, gutted	2-3 kg/pc	2.59 <b>3.05</b> *			
Mahi)/Coryphène		3- 5	2.59 <b>3.05</b> *			
commune/ Lampuga		5- 10	2.59 <b>3.05</b> *			
Coryphaena hippurus						

Food and Agricul Organization of t United Nations	ture ihe		OPEAN CE REPOR		
Fish Species Trade Name	Product Form	Grading	Price per kg As stated EUR USD	Reference & Area	Origin
			As stated EUR USD		
SEABASS/SEABR	EAM/MEAGRE				cember 2017
Seabass/Bar, Loup/Lubina Dicentrarchus labrax	Fresh - whole farmed	200-300 g/pc 300-450 450-600 600-800 800-1000	3.80       4.48       -         4.30       5.07       -         4.70       5.54       -         6.00       7.07       =         7.50       8.84       =	Greece FOB	Greece
		> 1000 200-300 g/pc 300-450 450-600 600-800	9.50       11.20 =         4.00       4.71 -         4.50       5.30 -         4.90       5.77 -         6.20       7.31 =	Italy CIF	
	Fresh - whole	800-1000 > 1000 200-300 g/pc	7.70         9.07         =           9.70         11.43         =           4.05         4.77         -	France CIF	Greece
	farmed	300-450 450-600 600-800 800-1000 > 1000	4.55       5.36       -         4.95       5.83       -         6.25       7.37       =         7.75       9.13       =         9.75       11.49       =		
		200-300 g/pc 300-450 450-600 600-800	4.04       4.76       -         4.54       5.35       -         4.94       5.82       -         6.24       7.35       =	Spain CIF	-
		800-1000 > 1000 200-300 g/pc 300-450	7.74       9.12 =         9.74       11.48 =         4.07       4.80 -         4.57       5.39 -	Germany CIF	-
		450-600 600-800 800-1000 > 1000	4.97 5.86 - 6.27 7.39 = 7.77 9.16 = 9.77 11.51 =	<b>D</b> ( 10)5	
		200-300 g/pc 300-450 450-600 600-800 800-1000	4.05       4.77       -         4.55       5.36       -         4.95       5.83       -         6.25       7.37       =         7.75       9.13       =	Portugal CIF	
Seabass/Bar, Loup/Lubina Dicentrarchus labrax	Fresh - whole farmed	> 1000 200-300 g/pc 300-450	9.75         11.49         =           4.23         4.99         -           4.73         5.57         -	Portugal CIF UK CIF	Greece
		450-600 600-800 800-1000 > 1000	5.13       6.05       -         6.43       7.58       =         7.93       9.35       =         9.93       11.70       =		
		200-300 g/pc 300-450 450-600	<b>3.66</b> 4.31 + <b>4.37</b> 5.15 + <b>4.56</b> 5.37 +	Italy FCA	_
		600-800 800-1000 1000-1500 1500- 2000 > 2000	<ul> <li>5.74 6.76 -</li> <li>7.88 9.29 +</li> <li>9.32 10.98 -</li> <li>10.46 12.33 +</li> <li>12.68 14.94 +</li> </ul>	Italy FCA	
		200-300 g/pc 300-400 400-600 600-800 800-1000 1000-1500	4.50         5.30           4.50         5.30           5.50         6.48           5.70         6.72           8.00         9.43           10.00         11.79	Spain CIF	Canary Island (Spain)
		1500-20000 1000-2000 g/pc 2000-3000 3000-4000	20.00         23.57           10.80         12.73           11.80         13.91           14.30         16.85		France

Food and Agriculture Organization of the United Nations		EUROPEAN				
		PRIC	E REPOR			
Fish Species Trade Name	Product Form	Grading	Price per kg As stated EUR USD	Reference & Area	Origin	
SEABASS/SEABR	EAM/MEAGRE (cont.)			De	cember 2017	
	Fresh - whole - wild	1000-2000 g/pc	na	Italy FCA	Morocco	
	Atlantic	> 2000	na			
	Fresh - whole - wild	> 3000	na 11.00 12.96 =	Italy CPT	Fount	
	Mediterranean	600-800 800-1000	<b>11.00</b> 12.96 = <b>11.00</b> 12.96 =		Egypt	
		1000-2000	<b>11.00</b> 12.96 =			
		> 2000	<b>11.00</b> 12.96 =			
	Farmed - Orbetello	Large Medium	<b>10.70</b> 12.61 = <b>9.70</b> 11.43 =	FCA	Italy	
		Small	<b>7.60</b> 8.96			
Gilthead seabream/	Fresh - whole	200-300 g/pc	<b>3.60</b> 4.24 -	Greece FOB	Greece	
Dorade royale/Dorada	farmed	300-450	<b>4.00</b> 4.71 -			
Sparus aurata		450-600 600-800	<b>4.10</b> 4.83 = <b>6.00</b> 7.07 +			
		800-1000	<b>8.00</b> 7.07 + <b>8.00</b> 9.43 +			
		> 1000	<b>9.00</b> 10.61 +			
		200-300 g/pc	<b>3.80</b> 4.48 -	Italy CIF	1	
		300-450	<b>4.20</b> 4.95 -			
		450-600 600-800	<b>4.30</b> 5.07 = <b>6.20</b> 7.31 +			
		800-1000	<b>8.20</b> 9.66 +			
		> 1000	<b>9.20</b> 10.84 +			
		200-300 g/pc	<b>3.85</b> 4.54 -	France CIF		
		300-450 450-600	<b>4.25</b> 5.01 - <b>4.35</b> 5.13 =			
		600-800	<b>6.25</b> 7.37 +			
		800-1000	<b>8.25</b> 9.72 +			
		> 1000	<b>9.25</b> 10.90 +		_	
		200-300 g/pc 300-450	<b>3.84</b> 4.53 - <b>4.24</b> 5.00 -	Spain CIF		
		450-600	<b>4.24</b> 5.00 - <b>4.34</b> 5.11 =			
		600-800	<b>6.24</b> 7.35 +			
		800-1000	<b>8.24</b> 9.71 +			
		> 1000	9.24 10.89 + 3.87 4.56 -	Germany CIF	-	
		200-300 g/pc 300-450	<b>4.27</b> 5.03 -	Germany CIF		
		450-600	<b>4.37</b> 5.15 =			
		600-800	<b>6.27</b> 7.39 +			
		800-1000	<b>8.27</b> 9.75 +			
		> 1000 200-300 g/pc	<b>9.27</b> 10.93 + <b>3.85</b> 4.54 -	Portugal CIF	-	
		300-450	<b>4.25</b> 5.01 -			
		450-600	<b>4.35</b> 5.13 =			
		600-800	<b>6.25</b> 7.37 +			
		800-1000 > 1000	<b>8.25</b> 9.72 + <b>9.25</b> 10.90 +			
		200-300 g/pc	<b>4.03</b> 4.75 -	UK CIF	1	
		300-450	<b>4.43</b> 5.22 -			
		450-600	<b>4.53</b> 5.34 =			
		600-800 800-1000	6.43 7.58 + 8.43 9.94 +			
		> 1000	<b>9.43</b> 9.94 + <b>9.43</b> 11.11 +			
Gilthead seabream/	wild	600-800 g/pc	<b>9.18</b> 10.82 -	Italy FCA	Morocco	
Dorade royale/Dorada		800-1000	<b>10.24</b> 12.07 -			
Sparus aurata		1000-2000	<b>12.21</b> 14.39 + <b>11.86</b> 13.98 -			
	farmed	> 2000 200-300 g/pc	<b>11.86</b> 13.98 - <b>3.65</b> 4.30 -	1	Greece	
		300-400	<b>3.82</b> 4.50 -			
		300-600	<b>3.85</b> 4.54 -			
	wild	400-600 g/pc	<b>11.50</b> 13.55	CPT	Egypt	
		600-800 800-1000	<b>12.00</b> 14.14 <b>12.00</b> 14.14			
	1	1000-2000	<b>12.00</b> 14.14			

Food and Agricult Organization of th United Nations	ure e	EUROPEAN PRICE REPORT				~
Fish Species	Product Form	Grading	Price per	kg	Reference	Origin
Trade Name			As stated EUR	USD	& Area	
SEABASS/SEABRE	EAM/MEAGRE (cont.)				De	cember 2017
Pagrus pagrus		600-800 g/pc 800-1000	11.00 12.50	12.96 14.73		Tunisia
Diplodus sargus	farmed	300-500 g/pc	8.50 9.75			Senegal Portugal
	farmed Orbetello	Large Medium	10.70 9.70	11.43	FCA	Italy
Japanese threadfin bream/	Whole	Small 100-200 g/pc	<b>7.60</b> 2.08		Vietnam CIF	Yemen
Cohana japonaise/ Baga japonesa		200- 300 300- 500	2.08 2.08			
Nemipterus japonicus Meagre/Maigre	Fresh - Whole	500-1000 g/pc	5.00		Italy FCA	Greece
commun/Corvina Argyrosomus regius	farmed	1000-2000 > 2000 > 3000	6.30 5.82 7.30	6.86 -		
	wild	> 2000 g/pc 600-800 g/pc	6.15 12.00	7.25 14.14	CIF CPT	Egypt
		800-1000 1000-2000 2000-4000	7.00 7.00 7.00	8.25 =		
	Fresh- whole, wild	> 1000 g/pc	7.50	8.84 =	France wholesale	France



The European Fish Price Report is a monthly GLOBEFISH publication. This issue was prepared by Helga Josupeit, Nada Bougouss, Weiwei Wang and Felix Dent.

#### PRICE REFERENCE (INCOTERMS 2010)

CFR	Cost and Freight
CIF	Cost, Insurance and Freight
CIP	Carriage and Insurance Paid To
CPT	Carriage Paid To
DAT	Delivered at Terminal
DAP	Delivered at Place
DDP	Delivered Duty Paid
EXW	Ex Works
FCA	Free Carrier
FAS	Free Alongside Ship
FOB	Free on Board

(DAF, DES, DEQ and DDU have been cancelled)

#### **PRODUCT FORM**

C&P	Cooked and Peeled
FAS	Frozen at Sea
H&G	Headed and Gutted
HOG	Head on Gutted (salmon)
IQF	Individually Quick Frozen
IWP	Individually Wrapped Pack
PBI	Pinbone In
PBO	Pinbone Off
PD	Peeled and Deveined
РТО	Peeled Tail On
PUD	Peeled, Undeveined

#### **SYMBOLS**

+ Price increased in original currency since last report

- Price decreased in original currency

- since last report
- = Updated but unchanged price
- \* New insertion Not updated since last issue

#### **CURRENCY RATES**

		US\$	EUR
Canada	CAD	1.28	1.51
Hungary	HUF	264.57	312.43
Norway	NOK	8.25	9.74
USA	USD		1.18
EU	EUR	0.85	
Denmark	DKK	6.31	7.44

Exchange Rates: 12.12.2017

#### GLOBEFISH Market Reports are available from the GLOBEFISH web site: www.fao.org/in-action/globefish

All rights reserved. No part of FAO/GLOBEFISH European Fish Price Report may be reproduced, stored in a retrieval system, or transmitted in any form or by any means (electronic, mechanical, photocopying or otherwise), without prior permission. Requests for use of this material (including purpose and extent) should be addressed to: GLOBEFISH - Fisheries and Aquaculture Department - Food and Agriculture Organization, Viale delle Terme di Caracalla, 00153 Rome, Italy.



Food and Agriculture Organization of the United Nations

Food and Agriculture Organization of the United Nations Fisheries and Aquaculture Policy and Economics Division Products, Trade and Marketing Branch Viale delle Terme di Caracalla 00153 Rome, Italy Tel +39 06 5705 2884 Fax +39 06 5705 3020 www.fao.org/in-action/globefish